BOSCH SERVICE QUALITY



The Bosch CD-ROM service information system

Provides information about Bosch power tools – including spare parts lists and exploded drawings, thus saving time and money in spare parts management.



The Bosch online catalogue

offers everything that customers need to know about Bosch production tools. Furthermore, they can find out the latest news about trade-fair dates and innovations from the Bosch Production Tools Division.



The Bosch Spare Parts Service

guarantees, in 99% of all cases, that the spare part you require is in stock, ensuring you can quickly return to your work.



The Bosch Recycling Service

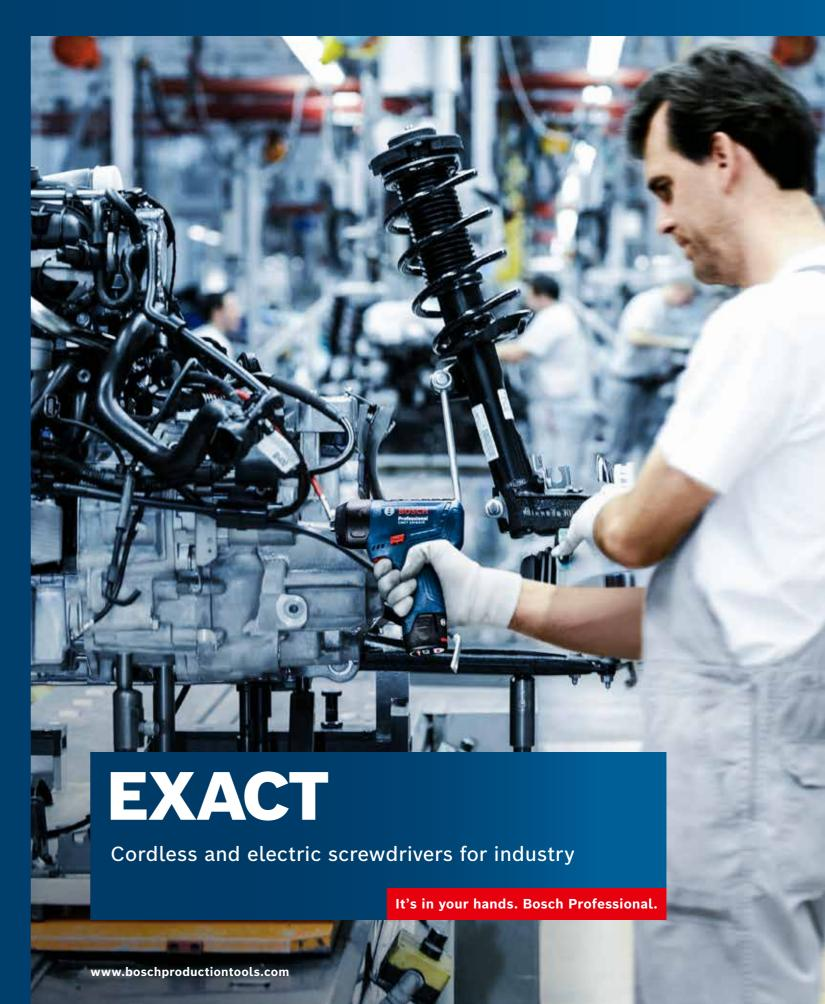
offers environmental protection that anybody can actively take part in. Bosch production tools, cordless tools and battery packs that are past their lifetime are taken back at no charge via specialist retailers or directly and sent for recycling.



1618DY5W10

Subject to technical alterations. No liability for printing errors.






CORDLESS AND ELECTRIC SCREWDRIVERS FOR INDUSTRY



	Big in performance – Product features	04
	Production tools online	05
	Shut-off clutch	06
1	Cordless shut-off screwdriver with lithium-ion technology	08
	EXACT 12V	10
	ANGLE EXACT 12V	14
	EXACT ION 18V	16
	EXACT ION WK	20
	ANGLE EXACT ION	22
2	Cordless shut-off screwdriver with Bluetooth® connection	24
	System software	28
	EXAConnecT screwdriver controller	30
	Digital I/O module	31
	BT-EXACT cordless centre grip screwdrivers	32
	BT-ANGLE EXACT cordless angle wrenches	34
3	Electric screwdrivers for industry	36
	C-EXACT electric screwdrivers and PUC-EXACT power supply	38
4	Accessories	42
	Bosch battery technology	44
	Li-ion batteries and chargers	46
	Battery packs and smart chargers	47
	Angle heads	48
	Accessories and dimensional drawings	50

BIG IN PERFORMANCE, COMPACT IN SIZE

E X A C T Ergonomic EXtremely Light Accurate Cmk proven Tool



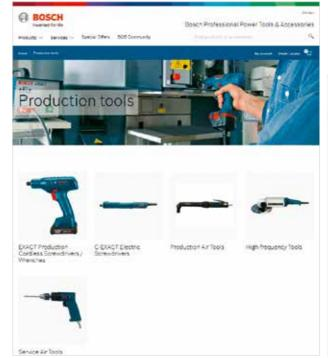
The **EXACT** and **ANGLE EXACT** tools from BOSCH are cordless shut-off screwdrivers for industry – offering the greatest accuracy, longevity and energy efficiency.

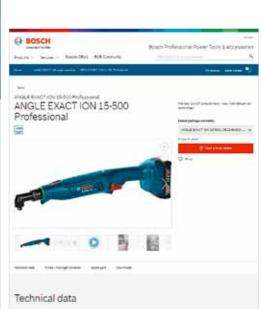
In assembly situations where cables or pneumatic hoses get in the way, the **EXACT** series enables you to optimise processes, build better products and reduce your costs.

- ► Bright LED light
 for illuminating the work area
- Coloured marking rings for easy identification
- ► Rotational direction switch operated with one hand
- Repeat protection
- **Low weight, balanced weight distribution** for better ergonomics
- ► Rechargeable batteries in industrial design for maximum service life
- ► Torque setting only with a special tool
- Maximum repeatability
 thanks to the Bosch clutch's design
- Fasy service
- thanks to the connector plugs and common parts
- Visual and audible signals provide information about battery status and screwdriving quality
- ► Wireless quality assurance with the Bosch Bluetooth® radio system

All specifications in this catalogue are based on the exclusive use of Bosch production tool battery packs. All weight data corresponds to EPTA 01/2003.

AN OVERVIEW WITH A SINGLE CLICK: ALL PRODUCTION TOOLS ONLINE



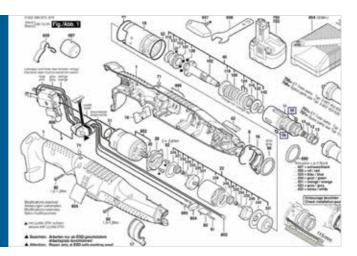


An extensive online catalogue including applications is available at www.boschproductiontools.com.

The tool selection is made easier by the ability to run comparisons between screwdrivers. For example, you can display the power and speed of different tools. You will also find the latest information on measurement data, innovations and new developments for Bosch industrial tools. You can quickly obtain all relevant information needed to select the correct tools for your production.

Dimensional drawings, 3D data, homologation data, operating instructions, images and exploded drawings can be downloaded directly from the Internet.

A spare parts service informs users about which spare parts they need.



4 | Cordless and electric screwdrivers for industry Cordless and electric screwdrivers for industry | 5

THE BOSCH SHUT-OFF CLUTCH PROVEN IN INDUSTRY

Our shut-off clutch is designed to minimise user influence on the screwdriving process. Bosch clutches are among the most precise and repeatable in the world. Our repeatability reaches the level of some controlled EC tools, which cost more than ten times as much as our EXACT cordless tools.

Precise and accurate shut-off

The EXACT clutch ensures high torque repeatability and accuracy. Whether in a hard screwdriving application of 30 degrees or a soft screwdriving application of 720 degrees, the clutch guarantees an extremely low mean value offset and consistent torque. Shut-off meets ISO 5393 requirements.



User-friendly features

The EXACT clutch offers 15% more torque in lefthand rotation for loosening screws. Specified torque is always reached regardless of battery voltage. The electronics prevent the tool from running if the battery falls below a minimum voltage. The clutch is adjusted using a special tool. If the adjustment tool is stored in a location inaccessible to the user, the torque cannot be adjusted unintentionally. Colour marking rings enable quick identification of different screwdrivers in the assembly line.

Precise and stable under load

Bosch quality testing for the EXACT family is extremely rigorous. The shut-off clutch of the EXACT tools must survive 500,000 cycles* without failure before being released for production. During continuous operation, they must maintain an ISO 5393 standard Cmk value greater than 1.67 with a tolerance of ± 10%.

A proven module

The shut-off clutch used in the EXACT cordless screwdriver family is the identical clutch used in our line of production air tools. This clutch has been used in many applications over the years and has proven itself a million times over at many of our customers' facilities.

* according to Bosch endurance tests

Capability study of the ANGLE EXACT 15



NOTE

Machine capability studies are usually prepared at maximum 600 rpm according to VDI 2647.

Changes in the speed and/or torque can influence the accuracy. With Power Boost, in particular, the switch-off behaviour can be influenced. Snapping of the coupling is also possible.

The machine capability must be checked with the respective setting.



6 | Cordless and electric screwdrivers for industry Cordless and electric screwdrivers for industry 17

EXACT AND ANGLE EXACTWITH LITHIUM-ION TECHNOLOGY



BETTER THAN EVER BEFORE! WITH BOSCH PREMIUM LITHIUM-ION TECHNOLOGY

The handy Bosch cordless shut-off screwdrivers from the EXACT series are now more powerful and efficient than ever before.

Enabling the highest repeatability, they are especially suitable for driving rows of screws and completing assembly applications with maximum performance whilst meeting very high quality demands. Thanks to Bosch lithium-ion battery technology, they deliver maximum power for high torques and speeds. They are also extremely resilient with minimal energy loss, so they additionally reduce your costs with their superior lifetime. They also impress with their low weight of only 0.8 kg (EXACT 12V) for comfortable working in shifts.





► Perfect ergonomics

With a head length of 154 mm and a weight of 0.8 kg including 12 V/3.0 Ah rechargeable battery

Perfect process control

With six different screwdriving stages, adjustable according to time, speed, direction and angle of rotation, as well as torque

Maximum service life and robustness

Thanks to the brushless EC motor and high-quality, wear-free components



- ► Compact 2.0 and 3.0 Ah rechargeable battery from the 12 V class
- ▶ The compact design is ideal for 12 V tools
- ▶ Optimised battery capacity makes it suitable for most 12 V applications
- ▶ 6.0 Ah battery with maximum runtime in Bosch's 12 V category
- Extremely high battery capacity delivers up to 300% more runtime than the 12V 2.0 Ah Professional
- ► Compact and with perfect balance between size and capacity for ultimate performance with 12 V power tools
- ► Compatible since 2005: all of our batteries are compatible with new and existing Bosch Professional tools in the same voltage class.

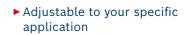
EXACT 12V handling and ergonomics ► Lightest tool weighing only

0.65 kg without battery

(154 mm) and smallest height (179 mm)

► Shortest head length





parametrisation

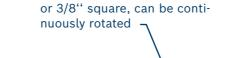
► Adjustable according to switch-off, angle and time

► For quickly changing the tool Security

► The safest 12 V lithium-ion battery pack, with extremely ► For perfect lighting in long service life dark and tight spaces

Adjustable to specific applications ► USB port for screwdri-

ving stage speed para-New extremely small metrisation angle head ► With ¼" quick-change chuck



1/4" quick-change

LED ring light

► Adjustable via USB port

chuck

ANGLE EXACT 12V

- ► Lightest tool weighing only 0.9 kg without battery
- ► Shortest head length (346 mm)

Maximum process reliability

► Visual and audible indication of the screwdriving results and the battery status

handling and ergonomics

Flexible Power System

► Compatible with all Bosch Professional 12 V rechargeable batteries from 2.0 Ah (and chargers)

Robustness and [service life

=(■)

- ► Brushless high-power motor
- ► Maintenance-free components
- ► Extremely robust and high-quality tool for the longest service life

Perfect tool control

- ► Adjustable via USB port
- ► Various tightening phases
- ► Adjustable according to switch-off, angle and time





PROFESSIONAL 12V SYSTEM

Smaller, shorter, lighter - the cordless industrial screwdriver with perfect ergonomics.

- ► Perfect ergonomics: With a head length of 154 mm and a weight of 0.8 kg including 12 V/3.0 Ah rechargeable battery
- ▶ Perfect process control: With six different screwdriving stages, adjustable according to time, speed, direction and angle of rotation, as well as torque
- ► Maximum service life and robustness: Thanks to the high-quality and wear-free components
- ► Brushless (EC) motor for 30 % more efficiency (compared to conventional DC motors) and extremely long service life
- LED ring light for optimally illuminating the work area, adjustable via a USB port
- ► Precision shut-off clutch with Cmk > 1.67 (in +/-10 % tolerance range according to VDI 2647)
- ► Visual and audible indication of screwdriving results and battery status, for the greatest process reliability
- ► Bosch Premium lithium-ion technology for long lifetime and runtime



Torque, hard/soft as per ISO 5393 (Nm)	Speed (no-load)	Bit holder	Battery specifications (V)	Direction of rotation	Weight as per EPTA (kg)
1.5 - 6	135 – 670 *	1/4" quick- change chuck	12 V/3.0 Ah**	R/L	0.85 kg (including rechargeable battery)
1 – 3	220 – 1100 *	1/4" quick- change chuck	12 V/3.0 Ah**	R/L	0.85 kg (including rechargeable battery)
0.5 – 2	135 - 670 *	1/4" quick- change chuck	12 V/3.0 Ah**	R/L	0.85 kg (including rechargeable battery)
	* Below 50 % speed f power may be lowe		** Rechargeable battery not in the items included		

ANGLE EXACT 12V

Smaller, shorter, lighter - the cordless industrial screwdriver with perfect ergonomics.

- ▶ Perfect ergonomics: With a head length of 346 mm and a weight of 1.1 kg including 12 V/3.0 Ah recharge-
- ▶ LED ring light for optimally illuminating the work area, adjustable via a USB port
- ▶ New extremely small angle head with ¼" quick-change chuck or 3/8" square, can be continuously rotated
- ▶ Precision shut-off clutch with Cmk > 1.67 (in +/-10 % tolerance range according to VDI 2647)
- ▶ Visual and audible indication of screwdriving results and battery status, for the greatest process reliability
- ▶ Bosch Premium lithium-ion technology for long lifetime and runtime

ANGLE EXACT.	Part number
ANGLE EXACT 12V-12-400	0 602 496 600



ANGLE EXACT	0 602 496 601
12V-6-600	



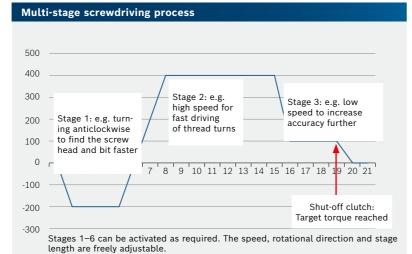
ANGLE EXACT	0 602 496 602
12V-3-600	



Configuration	Torque, hard/soft as per ISO 5393 (Nm)	Speed (no-load)	Battery specifications (V)	Direction of rotation	Weight as per EPTA (kg)
with 12V angle head	2–10 maximum 12*	74–370** with a maximum Power Boost of 500	12V 3.0 Ah***	R/L	1.1****
with adapter 0 602 496 022 and 180W angle head	2.5-8 maximum 9*	95–480** with a maximum Power Boost of 650	12V 3.0 Ah***	R/L	1.2****
with adapter 0 602 496 022 and straight screw head 0 607 453 631	1.5 6 maximum 6.5*	134-670** with a maximum Power Boost of 910	12V 3.0 Ah***	R/L	1.2****
with 12V angle head	2.0-6.0	120-600** with a maximum Power Boost of 800	12V 3.0 Ah***	R/L	1.1***
with adapter 0 602 496 022 and 180W angle head	1.5-4.5	150-780** with a maximum Power Boost of 1040	12V 3.0 Ah***	R/L	1.2****
with adapter 0 602 496 022 and straight screw head 0 607 453 631	1.0-3.0	220-1100** with a maximum Power Boost of 1450	12V 3.0 Ah***	R/L	1.2****
with 12V angle head	1.0-3.5	120-600** with a maximum Power Boost of 800	12V 3.0 Ah***	R/L	1.1****
with adapter 0 602 496 022 and 180W angle head	0.8-2.5	150-780** with a maximum Power Boost of 1040	12V 3.0 Ah***	R/L	1.2***
with adapter 0 602 496 022 and straight screw head 0 607 453 631	0.5 2.0	220-1100** with a maximum Power Boost of 1450	12V 3.0 Ah***	R/L	1.2****
	* Only possible in cycle operation: < 5 threaded connections per minute	** limited power at speeds <50%	*** Battery not in the items included		****incl. battery 3.0 Ah and angle head

EXACT ION AND ANGLE EXACT ION 18V WITH LITHIUM-ION TECHNOLOGY





Greater process reliability:

- ► Precision shut-off clutch with Cmk > 1.67 (in ± 10 % tolerance range according to VDI 2647)
- ► **NEW!** Multi-stage screwdriving process, adjustable to your individual application via USB interface

Greater efficiency:

- ► **NEW!** Bosch Premium lithium-ion technology for long lifetime and runtime
- ► NEW! Brushless (EC) motor for 30% more efficiency (compared to conventional DC motors) and extremely long lifetime

Greater comfort:

► **NEW!** New ergonomic design and lower weight for even more comfortable work

Lower costs:

► NEW! Faster speeds (compared to predecessor) and tightening stages can reduce production times and improve quality



- New, patented interface, to prevent mistakes
- Temperature monitoring and overload protection, for extremely long service life
- Double locking mechanism, to prevent falling out
- **Battery charge indicator,** to identify the state of charge
- Bosch high-capacity battery cells, with low energy loss, for maximum speeds and torques
- Integrated cooling, for extremely long service life





EXACTION NOW WITH LITHIUM-ION TECHNOLOGY

- ▶ Precision shut-off clutch with Cmk > 1.67 (in ±10 % tolerance range according to VDI 2647)
- ► Multi-stage screwdriving process, adjustable to your individual application via USB interface
- ▶ Bosch Premium lithium-ion technology for long lifetime and runtime
- ► Brushless (EC) motor for 30% more efficiency (compared to conventional DC motors) and extremely long lifetime
- ► New ergonomic design and lower weight for even more comfortable work
- ► Faster speeds and screwdriving stages can reduce production times and improve quality

	Part number	Torque, hard/soft as per ISO 5393 (Nm)	Speed (no-load)
EXACT ION 2-700	0 602 494 400	0,5 - 2	70 – 700*
EXACT ION 4-2000	0 602 494 401	1 – 4	200 – 2.000*
EXACT ION 6-1500	0 602 494 402	1 – 6	150 – 1.500*
EXACT ION 8-1100	0 602 494 403	2 - 8	110 – 1.100*
EXACT ION 12-700	0 602 494 404	2 - 12	70 – 700*
EXACT ION 12-450	0 602 494 405	2 - 12	45 – 450*

* Below 50 % speed, there may be less power

Bit holder	Battery specifications (V)	Direction of rotation	Weight as per EPTA (kg)	Accessories included in the scope of delivery
1/4"- quick-change chuck	18 V/2,0 Ah **	R/L	1.3 (including battery)	Light green colour ring
1/4"- quick-change chuck	18 V/2,0 Ah **	R/L	1.3 (including battery)	Grey colour ring
1/4"- quick-change chuck	18 V/2,0 Ah **	R/L	1.3 (including battery)	Black colour ring
1/4"- quick-change chuck	18 V/2,0 Ah **	R/L	1.3 (including battery)	Orange colour ring
1/4"- quick-change chuck	18 V/2,0 Ah **	R/L	1.3 (including battery)	Red colour ring
1/4"- quick-change chuck	18 V/2,0 Ah **	R/L	1.3 (including battery)	Black colour ring
	** Rechargeable b			

* Rechargeable battery not in the items included

EXACT ION WK NOW WITH LITHIUM-ION TECHNOLOGY

- ▶ Precision shut-off clutch with Cmk > 1.67 (in ±10 % tolerance range according to VDI 2647)
- ► Multi-stage screwdriving process, adjustable to your individual application via USB interface
- ▶ Bosch Premium lithium-ion technology for long lifetime and runtime
- ► Brushless (EC) motor for 30% more efficiency (compared to conventional DC motors) and extremely long lifetime
- ► New ergonomic design and lower weight for even more comfortable work
- ► Faster speeds and screwdriving stages can reduce production times and improve quality

	Part number	Torque, hard/soft as per ISO 5393 (Nm)	Speed (no-load)*
EXACT ION 6-1500 WK	0 602 494 406	2 - 8	105 – 1.050**
EXACT ION 8-1100 WK	0 602 494 407	2 - 11	75 – 750**
EXACT ION 12-700 WK	0 602 494 408	2 - 16	50 - 500**
EXACT ION 12-450 WK	0 602 494 409	2 - 16	32 - 320**

^{*} Measured with Bosch ** Below 50 % speed, there angled screw head may be less power

Bit holder	Battery specifications (V)	Direction of rotation	Weight as per EPTA (kg)	Accessories included in the scope of delivery
Flange for angle head***	18 V/2,0 Ah ****	R/L	1.4 kg (including rechargeable battery)	Black colour ring
Flange for angle head***	18 V/2,0 Ah ****	R/L	1.4 kg (including rechargeable battery)	Orange colour ring
Flange for angle head***	18 V/2,0 Ah ****	R/L	1.4 kg (including rechargeable battery)	Red colour ring
Flange for angle head***	18 V/2,0 Ah ****	R/L	1.4 kg (including rechargeable battery)	Light blue colour ring

battery not in items included the items included

ANGLE EXACTION NOW WITH LITHIUM-ION TECHNOLOGY

- ▶ Precision shut-off clutch with Cmk > 1.67 (in ±10 % tolerance range according to VDI 2647)
- ► Multi-stage screwdriving process, adjustable to your individual application via USB interface Bosch Premium lithium-ion technology for long lifetime and runtime
- ► Brushless (EC) motor for 30% more efficiency (compared to conventional DC motors) and extremely long lifetime
- ► New ergonomic design and lower weight for even more comfortable work
- ► Faster speeds and screwdriving stages can reduce production times and improve quality

	Part number	Torque, hard/soft as per ISO 5393 (Nm)	Speed (no-load)
ANGLE EXACT ION 3-500	0 602 494 608	0.7 - 3	50 - 520*
ANGLE EXACT ION 8-1100	0 602 494 600	2 - 8	110 – 1.100*
ANGLE EXACT ION 15-500	0 602 494 601	2 - 15	50 - 520*
	0 602 494 60A	2 – 15	50 - 520*
ANGLE EXACT ION 23-380	0 602 494 602	10 - 23	38 - 380*
ANGLE EXACT ION 30-290	0 602 494 607	10 – 30	29 – 290*
	0 602 494 60B	10 - 30	29 – 290*
ANGLE EXACT ION 30-300	0 602 494 603	10 – 30	30 - 300*
ANGLE EXACT ION 40-220	0 602 494 604	15 – 40	22 - 220*
ANGLE EXACT ION 50-210	0 602 494 605	15 – 50	21 – 180*
ANGLE EXACT ION 60-120	0 602 494 606	15 – 60	12 - 120*
			* Below 50 % speed.

* Below 50 % speed, there may be less power

18 V/2.0 Ah***			
	R/L	1.7 (including battery)	Light green colour ring
18 V/2.0 Ah***	R/L	1.7 (including battery)	Light blue colour ring
18 V/2.0 Ah***	R/L	1.7 (including battery)	Light green colour ring
18 V/2.0 Ah***	R/L	1.7 (including battery)	Light green colour ring Angle screwdriving head 3/8"
18 V/4.0 Ah***	R/L	2.2 kg (including rechargeable battery)	White colour ring
18 V/4.0 Ah***	R/L	2.2 kg (including rechargeable battery)	Grey colour ring
18 V/4.0 Ah***	R/L	2.2 kg (including rechargeable battery)	Grey colour ring Angle screwdriving head 3/8"
18 V/4.0 Ah***	R/L	2.4 (including battery)	Light grey colour ring Angle screwdriving head 3/8"
18 V/4.0 Ah***	R/L	2.4 (including battery)	Orange colour ring Angle screwdriving head 3/8"
18 V/4.0 Ah***	R/L	2.4 (including battery)	Red colour ring Angle screwdriving head 3/8"
18 V/4.0 Ah***	R/L	2.4 (including battery)	Black colour ring Angle screwdriving head 3/8"
	18 V/2.0 Ah*** 18 V/2.0 Ah*** 18 V/4.0 Ah*** 18 V/4.0 Ah*** 18 V/4.0 Ah*** 18 V/4.0 Ah***	18 V/2.0 Ah*** R/L 18 V/2.0 Ah*** R/L 18 V/4.0 Ah*** R/L 18 V/4.0 Ah*** R/L 18 V/4.0 Ah*** R/L 18 V/4.0 Ah*** R/L	18 V/2.0 Ah*** R/L 1.7 (including battery) 18 V/2.0 Ah*** R/L 1.7 (including battery) 18 V/4.0 Ah*** R/L 2.2 kg (including rechargeable battery) 18 V/4.0 Ah*** R/L 2.2 kg (including rechargeable battery) 18 V/4.0 Ah*** R/L 2.2 kg (including rechargeable battery) 18 V/4.0 Ah*** R/L 2.4 (including battery) 18 V/4.0 Ah*** R/L 2.4 (including battery) 18 V/4.0 Ah*** R/L 2.4 (including battery)

^{**} Angle head not in the items included *** Rechargeable battery not in the items included

BT-EXACT BLUETOOTH CORDLESS SCREWDRIVERS



WHO SAYS THERE ARE NO SCREWS LOOSE HERE?

The Bluetooth EXACT cordless screwdriver system thinks for itself. The BT-EXACT screwdrivers take their commands from the EXAConnecT controller, which stores the work progress in real time. The system can talk to and take commands from external devices like a PLC, barcode scanner or host network if desired. Improve your assembly process and never forget to drive a screw again.



HIGHER PRODUCTION QUALITY DUE TO BLUETOOTH EXACT

Quality assurance with cordless screwdrivers: Higher production quality through Bluetooth® EXACT

The BT-EXACT screwdriver sends radio signals (screw connection OK or not OK) to the EXAConnecT control unit, which also sends commands back to the BT-EXACT screwdriver. An EXAConnecT can control seven screwdrivers simultaneously, making the system very costeffective. A class 2 Bluetooth module ensures uncompromising data transfer with a 56-Bit encryption and security mode 3 in accordance with Bluetooth Standard 1.2. Screwdrivers and controllers use proprietary communication only. The software can be configured to prevent Bluetooth from disturbing other wireless systems to ensure interference-free communication. An adjustable antenna power output function allows the system to limit its electromagnetic emissions to virtually zero.

Barcode scanners, PLCs, stack lights and host network systems can be easily connected to the EXAConnecT via the built-in I/O ports, RS 422 interfaces and the network connection. The system can also run as a stand-alone without additional hardware. Operating the screwdriver is prevented outside the range of the EXAConnecT.


The system is unique compared to other products; it does not require additional software to communicate with a network or computer. All information in the EXAConnecT controller is accessed by using a web browser. All software and firmware is stored within the EXAConnecT control unit.

The Bosch Bluetooth system: Quality control redefined

The EXAConnecT can control a BT-EXACT screwdriver by workpiece, screw and number of screwdriving applications. The OK/NOK monitoring can be enhanced if desired using runtime and other parameters to accurately determine cross-threading of screws or missing screws, and it can detect the direction of rotation to detect screw removal.

The system can be programmed in such a way that only individual screw connections or the entire screw-driving application is counted and reported. Three LED lights on the BT-EXACT screwdriver tell the worker the battery status and show whether the screw was properly tightened and whether the tool is locked, unlocked or out of range of the EXAConnecT. The system collects and reports all this data to ensure that your assembly process always runs perfectly.





SEVEN SCREWDRIVERS AT A SINGLE GLANCE: **POWERFUL SYSTEM SOFTWARE**

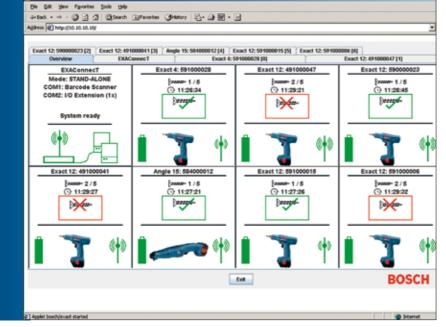
Quality control should be easy, not complicated. Our software combines powerful control functions, great flexibility and convenient programming to enable you to control the BT-EXACT screwdrivers, the EXAConnecT control unit and your assembly line from any location.

The system runs in a web browser without the need for additional software as a user interface. It is password protected to ensure data security of the system.

Clicking on the "Overview" tab lets you view and control up to seven BT-EXACT screwdrivers running on one EXAConnecT controller.

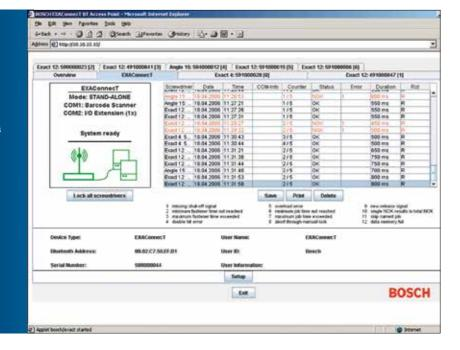
Each BT-EXACT screwdriver displays antenna signal strength, battery status, work progress and joint condition (OK/ NOK shown in green or red).

The serial number and name of each BT-EXACT screwdriver are also displayed. The name of each BT-EXACT screwdriver can be customised for specific applications or locations within the assembly process



By clicking on the "EXAConnecT" tab, detailed data for up to seven BT-EXACT screwdrivers is displayed in real time. The system can display extensive data such as BT-EXACT screwdriver name, date, time of event, screw runtime, direction of rotation, error messages. work progress and additional input data (such as barcode scans or sequence

The system also displays the status of the EXAConnecT controller and lists the BT-EXACT screwdrivers that are connected. System error messages are displayed here, along with detailed information about the configuration.

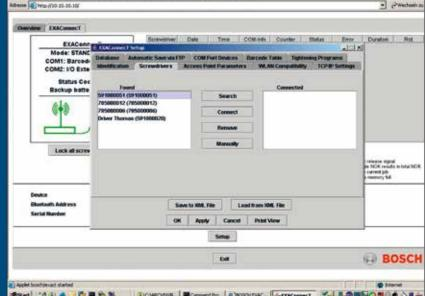


SEVEN PRECISELY TUNED SCREWDRIVERS: A SYMPHONY OF DATA CONTROL

Configuration of the system is easy. All functions of the EXAConnecT controller are programmed from only one user-friendly configuration screen. Standard protocols including Profibus, Ethernet TCP/IP, DeviceNet and FTP, serial interfaces, stack lights and RS 422 ports are managed from there. Each individual BT-EXACT screwdriver can be programmed to send

data to different outputs simultaneously. Each BT-EXACT screwdriver can accept data from a variety of inputs. All this capability is managed by only one setup screen for each BT-EXACT screwdriver.

- D d d Qtates Prootes 3 4 3 5 5 6 2 5 1 The system has separate configuration windows for the EXAConnecT control unit and the BT-EXACT screwdrivers. The configuration screen shows part of the EXAConnecT configuration menu. The system can be password protected to prevent unauthorised use. Each BT-EXACT screwdriver must be "found" and "connected" by the controller only one time; it will remain "connected" until removed by reprogramming. Our unique system software can be con-



The screwdriver configuration menu on the left controls everything from screw count to rework strategy to data output choices. The BT-EXACT screwdrivers and the EXAConnecT control unit can be config-

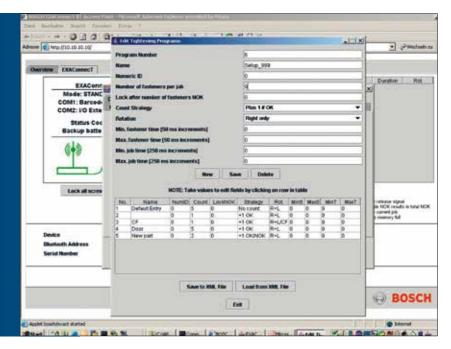
figured in such a way that interference with certain Wi-Fi channels by the system

is effectively avoided.

ured to send and receive data from a variety of systems, e.g. Ethernet control systems, PLC systems, barcode scanners or our digital I/O module.

The system can also monitor screw runtime to accurately determine crossthreading or missing screws.

Rework strategies for evaluating the assembly process can be defined in detail, including customer-specific programming by Bosch.



28 | BT-EXACT | Bluetooth cordless screwdrivers Bluetooth cordless screwdrivers | BT-EXACT | 29

EXACONNECT - THE CONTROL UNIT THE HEART OF THE QUALITY ASSURANCE SYSTEM

The EXAConnecT Bluetooth controller packs a lot of firepower in a small, easy to install package. The enclosure is IP 54 (NEMA 12) rated for dust and moisture resistance.

The control unit has its own processor and flash memory as well as its own operating system, so that it can operate as a stand-alone unit or in conjunction with a variety of control elements.

Various status LEDs and a two-digit display that can be seen through the clear cover alert you of connection status or system notifications.



The EXAConnecT control unit is the link between your process network and the BT-EXACT cordless screwdriver connected via Bluetooth®. Information about the screwdriving process can be exchanged bidirectionally in real time to ensure that each BT-EXACT cordless screwdriver knows exactly what it has to do and when to do it. One EXAConnecT controller can run seven BT-EXACT screwdrivers simultaneously, making it very cost-effective compared to other systems.

Using the Ethernet connection, the EXAConnecT control unit can output data from up to seven BT-EXACT screwdrivers (up to four BT-EXACT screwdrivers on one PLC system, using 24 V inputs and outputs). When controlling seven BT-EXACT screwdrivers via a PLC, an additional digital I/O module is required. For details, see page 49.

A wide-range power supply ensures the system works anywhere in the world without the need for additional power transformers. An internal backup memory and real-time clock ensure that critical data is always saved, even in the event of a power loss.

Part number Power supply 24-V power supply (output)

EXAConnecT 0 602 491 003 100 - 240 V, 50/60 Hz max. 4.8 W

Ethernet (TCP/IP) 1 x RS-232 2 x RS-422 4 x 24-V inputs 4 x 24-V outputs

Software requirements:

Operating system: Microsoft Windows XP, Windows 7 Browser: Internet Explorer, Netscape Navigator, Mozilla Firefox Required plugin (freeware): Java Runtime Environment 1.4.2 or higher

DIGITAL I/O MODULE EXTENSION MODULE FOR UP TO SEVEN BT-EXACT SCREWDRIVERS

The digital I/O module is used with the EXAConnecT controller. It allows 24-volt signals from up to seven BT-EXACT screwdrivers to be sent to a PLC. The module is IP 54 (NEMA 12) rated for dust and moisture resistance



The digital I/O module takes its power from the EXAConnecT controller and receives its screwdriving data from the controller's RS 422 interface. The module has 16 inputs and outputs for exchanging data with a PLC. The configuration is carried out via the EXAConnecT software (in a web browser).

The EXAConnecT control unit allows the operation of up to four BT-EXACT screwdrivers (via PLC system) with limited data volume. The digital I/O module is required when two to seven BT-EXACT screwdrivers need to exchange detailed data with a PLC system.

The I/O module is not required if an Ethernet connection to a host computer network is available. There are different possible PLC configurations for any given situation. Contact your distributor for details.

	Part number	Power input	Standard interfaces
Bluetooth digital I/O module	0 602 491 004	24 V	Ethernet (TCP/IP) 2 x RS-422 16 x 24-V inputs 16 x 24-V outputs

BT-EXACT CORDLESS CENTRE GRIP SCREWDRIVERS

- ► Precision shut-off clutch with Cmk > 1.67
- ► Low weight
- ► Wide torque range
- ► Repeat protection
- ► A visual and audible signals inform the worker about the battery status
- ► Visual and audible signals inform the worker about the screwdriving result
- ► Bright LED light for illuminating the work area
- ► One-handed operation for the rotational direction switch
- ► Modular design with many identical parts
- ► Colour marking rings for easy identification
- ► Protective cap for quickchange chuck
- ► Tool holder
- ► Hanging hook available
- ► All models require EXAConnecT radio control

EXACT	Part number	Torque, hard as per ISO 5393 (Nm)	Torque, soft as per ISO 5393 (Nm)
BT-EXACT 2 Bluetooth- capable	0 602 491 433	0.6 - 2	0.6 – 2
BT-EXACT 4 Bluetooth- capable	0 602 491 437	1 – 4	1 – 4
BT-EXACT 6 Bluetooth- capable	0 602 491 431	1 - 6	1 - 6
BT-EXACT 7 Bluetooth- capable	0 602 491 439	1.5 - 7	1.5 – 7
BT-EXACT 8 Bluetooth- capable	0 602 491 443	1.5 - 8	1.5 – 8
BT-EXACT 9 Bluetooth- capable	0 602 491 435	1.5 – 9	1.5 – 9
BT-EXACT 12 Bluetooth- capable	0 602 491 441	1.5 - 12	1.5 – 12

No-load speed (min ⁻¹)	Bit holder	Battery specifications (V)	Direction of rotation	Weight as per EPTA (kg)	Features and functions	Accessories included in the scope of delivery
600	1/4"	9.6 V *	R/L	0.8	Class 2 Bluetooth module	Light green colour ring
900	1/4"	9.6 V *	R/L	0.8	Class 2 Bluetooth module	Grey colour ring
600	1/4"	9.6 V *	R/L	0.8	Class 2 Bluetooth module	Black colour ring
150	1/4"	9.6 V *	R/L	0.8	Class 2 Bluetooth module	White colour ring
650	1/4"	12 V *	R/L	0.9	Class 2 Bluetooth module	Orange colour ring
350	1/4"	9.6 V *	R/L	0.8	Class 2 Bluetooth module	Light blue colour ring
400	1/4"	12 V *	R/L	0.9	Class 2 Bluetooth module	Red colour ring

* Rechargeable battery not in the items included

BT-ANGLE EXACT CORDLESS ANGLE WRENCHES

- ► Precision shut-off clutch with Cmk > 1.67
- ► Low weight
- ► Wide torque range
- ► Repeat protection
- ► Visual and audible signals for the state of charge
- ► Visual and audible signals for the switch-off
- ► Bright LED light for illuminating the work area
- ► One-handed operation for the rotational direction switch
- ► Modular design with many identical parts
- ► Colour marking rings for easy identification
- ► Protective cap available for angle heads
- ► Angle heads and rechargeable batteries are not included in scope of delivery
- ► Use of the same rechargeable batteries/chargers as for models with centre grip
- ► Hanging hook available
- ► All Bluetooth® models require EXAConnecT radio control
- ► Tool weight with angle head and rechargeable battery is 1.6 kg (BT-ANGLE EXACT 17, 23, 30: 2.6 kg)

ANGLE EXACT	Part number	Torque, hard as per ISO 5393 (Nm)	Torque, soft as per ISO 5393 (Nm)
BT-ANGLE EXACT 2 Bluetooth-capable	0 602 491 647	0.7 – 2	0.7 – 2
BT-ANGLE EXACT 3 Bluetooth-capable	0 602 491 656	0.7 - 3	0.7 - 3
BT-ANGLE EXACT 6 Bluetooth-capable	0 602 491 652	1.5 - 6	1.5 – 6
BT-ANGLE EXACT 7 Bluetooth-capable	0 602 491 669	2 - 7	2 - 7
BT-ANGLE EXACT 8 Bluetooth-capable	0 602 491 651	2 - 9	2 - 8
BT-ANGLE EXACT 15 Bluetooth-capable	0 602 491 650	2 - 15	2 - 15
BT-ANGLE EXACT 17 Bluetooth-capable	0 602 491 675	6 – 17	6 - 13
BT-ANGLE EXACT 23 Bluetooth-capable	0 602 491 673	7 – 23	7 – 20
BT-ANGLE EXACT 30 Bluetooth-capable	0 602 491 671	8 - 30	8 - 28

No-load speed (min ⁻¹)	Angle head	Battery specifications (V)	Direction of rotation	Weight as per EPTA (kg)	Features and functions	Accessories included in the scope of delivery
110	Flange for angle head *	9.6 V **	R/L	1.0	Class 2 Bluetooth module	Light green colour ring
120	Flange for angle head *	9.6 V **	R/L	1.0	Class 2 Bluetooth module	Light green colour ring
650	Flange for angle head *	9.6 V **	R/L	1.0	Class 2 Bluetooth module	Black colour ring
110	Flange for angle head *	9.6 V **	R/L	1.0	Class 2 Bluetooth module	Orange colour ring
120	Flange for angle head *	9.6 V **	R/L	1.0	Class 2 Bluetooth module	Orange colour ring
250	Flange for angle head *	9.6 V **	R/L	1.0	Class 2 Bluetooth module	Red colour ring
560	Flange for angle head *	14.4 V **	R/L	1.5	Class 2 Bluetooth module	White colour ring
320	Flange for angle head *	14.4 V **	R/L	1.5	Bluetooth® module class 2	Orange colour ring
220	requires HD angle head Flange for HD angle head (HD angle head not in the items included)	14.4 V **	R/L	1.5	Class 2 Bluetooth module	Red colour ring
	* Angle head not in the items included	** Rechargeable battery not in items include	the			


C-EXACT PRODUCTION SCREWDRIVERS



HOPEFULLY, YOU WILL NOT RUN OUT OF SCREWS

C-EXACT and PUC-EXACT. The production screwdriver system from Bosch.

The new C-EXACT electric screwdrivers offer much more than just a robust housing. High accuracy and repeatability are guaranteed, even after driving 1 million* screws.



* nach Bosch Dauertests

NEVER LETS YOU DOWN EVEN AFTER 1 MILLION SCREWS

Robust, efficient and user-friendly

Low-voltage operation, brushless EC motor technology and key components from the EXACT cordless screwdriver series make the new C-EXACT electric screwdrivers cost-effective tools with innovative performance features. When required, the clutch offers 15% more torque in left-hand rotation for loosening screws. The clutch is adjusted using a special tool. If the adjustment tool is stored in a location inaccessible to the user, the torque cannot be adjusted unintentionally. Colour marking rings enable quick identification of different screwdrivers in the assembly line.

Precise and stable under load

Whether assembling computer drives, electronics or precision mechanical equipment, the C-EXACT is the right choice when precision is what matters most.

Bosch subjects the C-EXACT family to extremely strict quality tests. In the endurance test, the C-EXACT must survive one million* cycles without failure before being released for production. During continuous operation, they must maintain an VDI 2647 standard Cmk value greater than 1.67 with a tolerance of \pm 10%.

Our production tools are therefore among the most accurate on the planet.

* according to Bosch endurance tests

C-EXACT electric screwdrivers

The C-EXACT screwdrivers are the first in a new family of electric straight screwdrivers. They are equipped with a combination of great features and therefore set new standards for accuracy and longevity.

- ► Brushless EC motor technology
- ► Rotational direction switch operated with one hand
- ► Electrical discharge capability (ESD compliant)

PUC-EXACT power supplies

The C-EXACT electric screwdrivers use the PUC-EXACT power supply unit as a clean, silent energy source for the brushless EC motor.

The power supply unit helps to reduce operating costs by efficiently supplying the tool with low voltage.

The new electric screwdrivers from the C-EXACT series (electric screwdrivers with 6 Nm or 53 in/lbs maximum torque) are available in lever start or push start versions.

The PUC-EXACT power supply unit safely generates the low voltage required for efficient operation.



38 | C-EXACT | Electric screwdrivers for industry

C-EXACT ELECTRIC SCREWDRIVERS

- ► Bosch proves robustness and durability through endurance tests with over one million working cycles
- ► Bosch SEC motor
 All models with brushless
 EC motor technology
- ► High shut-off accuracy with very low tolerance
- ► Wide torque range
- ► Visual and audible switchoff signals

C=EXACT	Part number	Torque, hard as per ISO 5393 (Nm)	Torque, soft as per ISO 5393 (Nm)
Electric screwdrivers C-EXACT 1	0 602 495 202	0.2 - 0.8	0.2 - 0.8
-	0 602 495 207	0.2 - 0.8	0.2 - 0.8
Electric screwdrivers C-EXACT 2	0 602 495 203	0.5 – 2	0.5 - 2
	0 602 495 208	0.5 – 2	0.5 – 2
Electric screwdrivers C-EXACT 4	0 602 495 200	0.5 - 3.5	0.5 - 3.5
	0 602 495 205	0.5 - 3.5	0.5 - 3.5
Electric screwdrivers C-EXACT 6	0 602 495 210	1 - 6	1 – 6
Electric screwdrivers C-EXACT 6	0 602 495 211	1 - 6	1 - 6
Electric screwdrivers C-EXACT 6	0 602 495 215	1 – 6	1 – 6
Electric screwdrivers C-EXACT 6	0 602 495 216	1 - 6	1 - 6

- ► Robust and durable design
- ► **Displays**for operational readiness
 and overload
- ► Available with connection options for 1–3 screwdrivers simultaneously
- ► Temperature-controlled cooling fan


	Part number	Input voltage (V)	Input frequency (Hz)
Power supply PUC-EXACT 3	0 602 495 003	100 - 240 AC	50 - 60
B BOOK			

No-load speed (rpm)	Voltage (V)	Power (W)	Rotational direction	Weight as per EPTA (kg)	Features and functions	Accessories included in the scope of delivery	
1,000	36 DC	360	R/L	0.65	Lever start	Connecting cable 2.5 m Suspension hook	
1,000	36 DC	360	R/L	0.65	Push start	Green colour ring	
500	36 DC	360	R/L	0.65	Lever start	Connecting cable 2.5 m Suspension hook	
500	36 DC	360	R/L	0.65	Push start	White colour ring	
1,000	36 DC	360	R/L	0.65	Lever start	Connecting cable 2.5 m Suspension hook	
1,000	36 DC	360	R/L	0.65	Push start	Grey colour ring	
1,000	36 DC	360	R/L	0.65	Lever start	Connecting cable 2.5 m Suspension hook Black colour ring	
500	36 DC	360	R/L	0.65	Lever start	Connecting cable 2.5 m Suspension hook Black colour ring	
1,000	36 DC	360	R/L	0.65	Push start	Connecting cable 2.5 m Suspension hook Black colour ring	
500	36 DC	360	R/L	0.65	Push start	Connecting cable 2.5 m Suspension hook Black colour ring	

Power input (W)	Output voltage (V)	Features and functions	Included accessories
400	36 DC	Power supply for up to three C-EXACT tools	Power cable 3 m

40 | C-EXACT | Electric screwdrivers for industry | C-EXACT | 41

ACCESSORIES EXACT ORIGINAL ACCESSORIES



FUNCTION ENSURED: EXACT ORIGINAL ACCESSORIES

Intelligent battery chargers, original BOSCH battery packs, general accessories and dimensional drawings.









BOSCH BATTERY TECHNOLOGY MAXIMUM EFFICIENCY PRE-PROGRAMMED

ProCORE18V 4.0Ah battery pack

4

Performance of a standard rechargeable battery with the most compact size and minimum weight:

- ► New cell technology delivers same performance as standard 4.0 Ah batteries with an optimised size and weight
- Compatible since 2008: all of our batteries are compatible with new and existing Bosch Professional tools in the same voltage class.
- COOLPACK 2.0 technology provides superior heat dissipation for 135% longer lifetime than standard batteries

The ProCORE18V 4.0Ah Professional is the lightest and most compact of the Bosch ProCORE18V series. It features a new generation of cell technology that delivers the same performance as a standard 4.0 Ah battery in an optimised size and weight. For added flexibility, it is compatible with all new and existing Bosch Professional 18-volt tools and chargers (Professional 18V System).

The battery also features COOLPACK 2.0 technology for superior heat dissipation from the inside to the outside of the battery. As heat can damage the cells, this COOLPACK 2.0 technology provides an impressive 135% longer battery lifetime than standard batteries, enabling it to perform for longer work periods.

The ProCORE18V 4.0Ah Professional is a lithium-ion rechargeable battery with a display for the state of charge.






Bosch CoolPack for up to 100 % longer service life






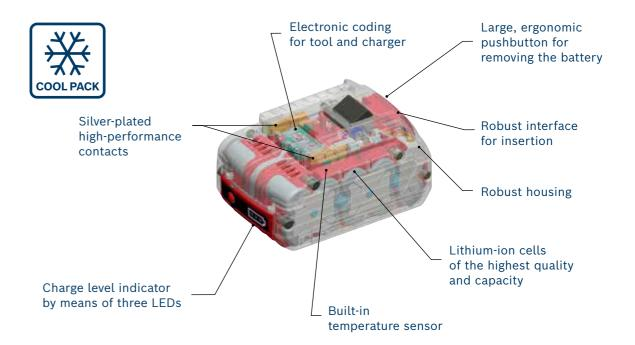
100 % compatibility within the 18 V range



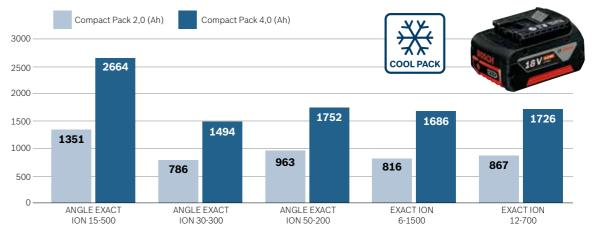
Exceptional runtime and lifetime thanks to CoolPack



Red **Cool**Pack housing made of heat-conductive material for up to 100% more lifetime compared to a Bosch battery without **Cool**Pack. Bosch **Cool**Pack ensures balanced warming and reduces heat build-up!



Number of screwdriving applications per battery charge



Results of endurance test 02/2013, at maximum torque and a medium-hard screwdriving application at 80° rotation angle, measured from a threshold torque of 50%, at screw size M8

BATTERY PACKS AND CHARGERS FOR EXACT AND ANGLE EXACT LITHIUM-ION

12 V battery packs and chargers



Lithium-ion		Part number	Description	Voltage (V)	Capacity (Ah)	Weight as per EPTA (kg)
GBA 12 V/2.0 Ah Professional		0 602 494 020	GBA 12V 2.0 Ah rechargeable battery, pack of 27	12	2,0	27 x 0.175
GBA 12 V/3.0 Ah Professional		0 602 496 012	GBA 12V 3.0 Ah rechargeable bat- tery, pack of 28	12	3.0	28 x 0.18
GBA 12 V/6.0 Ah Professional	1	0 602 496 013	GBA 12V 6.0 Ah rechargeable bat- tery, pack of 12	12	6.0	12 x 0.385

Li-lon quick charger	Part number	Description	Voltage (V)	Weight as per EPTA (kg)
GAL 12V-40 Fully charges the GBA 12V/3.0 Ah in 50 minutes and the GBA 12V/6.0 Ah in 95 minutes.	0 602 494 007	GAL 12V-40 charger, pack of 16	230	16 x 0.45
	0 602 496 014	GAL 12V-40 charger, pack of 16 (UK plug)	230	16 x 0.45

18 V lithium-ion battery packs and chargers



Lithium-ion		Part number	Description	Voltage (V)	Capacity (Ah)	Weight as per EPTA (kg)
18 V/2.0 Ah	THE WAY	0 602 494 002	Pack of 12 batteries	18	2,0	12 x 0.35
18 V/4.0 Ah		0 602 494 004	Pack of 12 batteries	18	4.0	12 x 0.6
18 V/5.0 Ah	THE STATE OF THE S	0 602 494 003	Pack of 12 batteries	18	5.0	12 x 0.6
ProCORE18V 4.0Ah		0 602 494 034	Pack of 15 batteries	18	4.0	15 x 0.515



Li-lon quick charger	Part number	Description	Voltage (V)	Weight as per EPTA (kg)
GAL 1880 CV Fully charges the GBA 18V/2.0 Ah in 30 minutes and the GBA 18V/5.0 Ah in 45 minutes.	0 602 494 035	GAL 1880 CV charger, pack of 18	230	18 x 0.7
	0 602 494 036	GAL 1880 CV charger, pack of 18 (UK plug)	230	18 x 0.7
GAL 18V-40 Fully charges the GBA 18V/2.0 Ah in 35 minutes and the GBA 18V/5.0 Ah in 70 minutes.	0 602 494 039	GAL 18V-40 charger, pack of 18	230	18 x 0.55
	0 602 494 040	GAL 18V-40 charger, pack of 18 (UK plug)	230	18 x 0.55

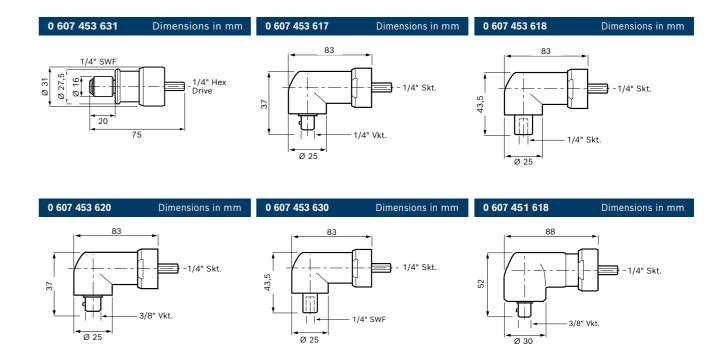
BATTERY PACKS AND CHARGERS FOR EXACT AND BT-EXACT

Nickel metal hydride	Part number	Description	Voltage (V)	Capacity (Ah)	Weight as per EPTA (kg)
9.6 V batteries	2607335681	Battery pack	9.6	2.6	0.55
	0602490025	Pack of 10 batteries	9.6	2.6	5.5
12 V batteries	2607335683	Battery pack	12	2.6	0.7
	0602490026	Pack of 10 batteries	12	2.6	7
14.4 V batteries	2607335685	Battery pack	14.4	2.6	0.8
	0602490027	Pack of 10 batteries	14.4	2.6	8

Quick charger	Part number	Voltage (V)	Weight as per EPTA (kg)
AL 2450 DV Multivolt charger. Charges all Bosch NTC battery packs from 7.2–14.4 V with APT shank.	2 607 225 027	230	1.0

ANGLE HEADS FOR EXACT AND ANGLE EXACT

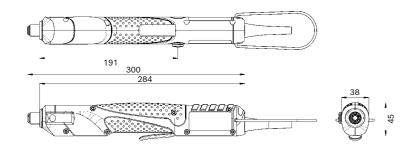
		Part number	Max. torque (Nm)	Drive end	Weight (kg)	Quantity
Angle heads 12V	€ FEE	0 602 496 020	15	3/8" square	0.18	1
	grain .	0 602 496 021	15	1/4" QRC	0.18	1
Adapter 12V Adapter for ANGLE EXACT 12V for use with the 180W angle heads		0 602 496 022		Flange for 180W angle-head	0.1	4
Straight head		0 607 453 631	6	1/4"-QRC	0.2	1
Angle head Gear ratio 1.4:1		0 607 453 617	27	1/4"-square	0.2	1
	(- 8-	0 607 453 618	27	1/4"-square internal hex	0.2	1
		0 607 453 620	27	3/8"-square	0.2	1
		0 607 453 630	27	1/4"-QRC	0.2	1
HD angle head Required for ANGLE EXACT 30 (gear ratio of 1.4:1)		0 607 451 618	35	3/8"- square	0.22	1
Protective cap For angle heads	suitable for angle heads 180W 0607453617,618, 620 and630	3 605 500 171	-	-	-	1
	suitable for HD angle head 0607451618	3 605 500 175	-	·	-	1
	suitable for angle head 12V 0602496020 and 021	0602496015				5
Protective cap for large angle head Prevents damage to the workpiece	suitable for ANGLE EXACT ION 30-300, 40- 220, 50-210, 60-120	3 609 202 A29	-	-	-	1



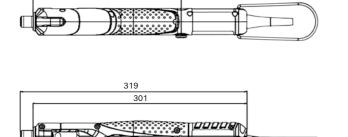
C-EXACT AND PUC-EXACT ACCESSORIES AND DIMENSIONAL DRAWINGS

Accessories			Part number	Quantity
Protective cap For every 1/4" quick-change chuck, prevents damage to the workpiece			3 605 500 210	5
Colour rings				
For quickly identifying the torque range, suitable for every C-EXACT straight screwdriver and every	0	black	3 600 106 010	5
EXACT cordless screwdriver with centre grip		red	3 600 106 011	5
		light blue	3 600 106 012	5
	0	light green	3 600 106 013	5
		orange	3 600 106 014	5
	0	grey	3 600 106 017	5
	0	white	3 600 106 019	5
		mixed (1 of each: black, red, blue, green, orange)	3 600 106 015	5

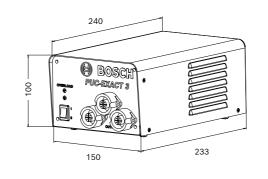
C-EXACT lever start Dimensions in mm



C-EXACT push start Dimensions in mm



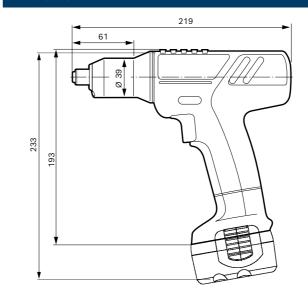
PUC-EXACT 3 Dimensions in mm



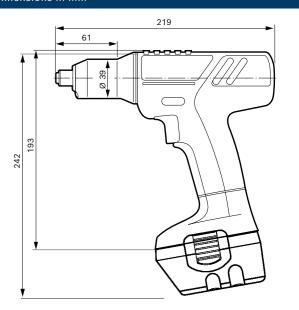
EXACT ACCESSORIES AND DIMENSIONAL DRAWINGS

Accessories			Part number	Quantity
Protective cap For all ¼" quick-release chucks Prevents damage to the workpiece			3 605 500 210	5
Colour rings				
For quickly identifying the torque range, suitable for every C-EXACT straight	_	black	3 600 106 010	5
screwdriver and every EXACT cordless		red	3 600 106 011	5
screwdriver with centre grip		light blue	3 600 106 012	5
	0	light green	3 600 106 013	5
		orange	3 600 106 014	5
	0	grey	3 600 106 017	5
	0	white	3 600 106 019	5
		mixed (1 of each: black, red, blue, green, orange)	3 600 106 015	5
Tool holder (for all tools with centre grip)	(0		0 602 490 001	10
Protectors Prevent damage to the workpiece Suitable for all EXACT cordless screwdrivers		transparent	0 602 490 011	10
with centre grip Will not block motor air vents Available only as a pack of 10		red	0 602 490 012	10
Available only as a pack of To		blue	0 602 490 013	10
		green	0 602 490 014	10

All 9.6-volt EXACT and BT-EXACT models Dimensions in mm



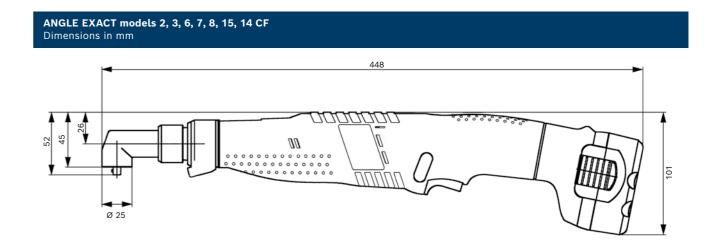
All 12 volt EXACT and BT-EXACT modelsDimensions in mm



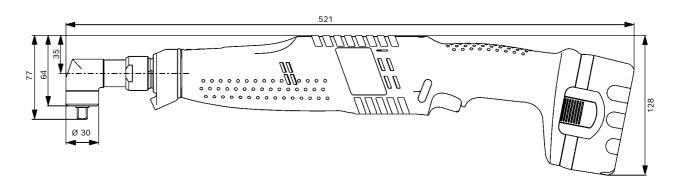
EXACT AND ANGLE EXACT ACCESSORIES AND DIMENSIONAL DRAWINGS

Accessories		Part number	Quantity
Colour rings For quick identification	O block	2 000 100 007	-
or quick identification f the torque range uitable for all ANGLE EXACT tools	black red	3 600 106 027 3 600 106 028	5 5
Suitable for all ANGLE EXACT LOGIS	light blue		5
	light gree		5
	orange	3 600 106 031	5
	grey	3 600 106 032	5
	white	3 600 106 033	5
Protectors Prevent damage to the workpiece Suitable for all ANGLE EXACT tools	transpare	ent 0 602 490 015	10
Will not block motor air vents Available only as a pack of 10	blue	0 602 490 017	10
	green	0 602 490 018	10
	red	0 602 490 016	10

EXACT AND ANGLE EXACT DIMENSIONAL DRAWINGS



ANGLE EXACT models 17, 23, 30, 22 CF, 29 CF Dimensions in mm



EXACT ION AND ANGLE EXACT ION ACCESSORIES

EXACT ION accessories			Part number	Quantity
Colour rings For quick identification	0	black	3 600 106 010	5
of the torque range Suitable for all EXACT ION		red	3 600 106 011	5
centre grip screwdrivers		light blue	3 600 106 012	5
	0	light green	3 600 106 013	5
		orange	3 600 106 014	5
	0	grey	3 600 106 017	5
		white	3 600 106 019	5
Protectors Prevent damage to the workpiece Suitable for all EXACT ION		transparent	0 602 494 016	10
centre grip screwdrivers Will not block motor air vents Available only as a pack of 10		red	0 602 494 018	10
Available only as a pack of 10		blue	0 602 494 017	10
		yellow	0 602 494 032	10
		green	0 602 494 019	10

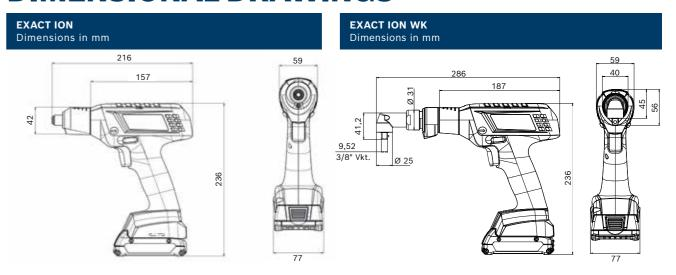
ANGLE EXACT ION accessories		Part number	Quantity
Colour rings			
For quick identification of the torque range	black	3 600 106 027	5
Suitable for all ANGLE EXACT ION	red	3 600 106 028	5
centre grip screwdrivers	light blue	3 600 106 029	5
	light green	3 600 106 030	5
	orange	3 600 106 031	5
	grey	3 600 106 032	5
	white	3 600 106 033	5
Protectors Prevent damage to the workpiece Suitable for all ANGLE EXACT ION	transparent	0 602 494 010	10
Sentre grip screwdrivers Will not block motor air vents Available only as a pack of 10	red	0 602 494 012	10
Available only as a pack of 10	blue	0 602 494 011	10
	yellow	0 602 494 033	10
	green	0 602 494 013	10

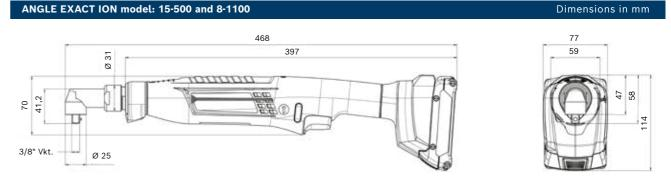
	green	0 602 494 013	10	
Battery pack accessories				
Battery pack protectors Prevent damage to the battery Will not block the CoolPack housing	transparent – for the ProCORE18V 4.0Ah battery pack	0 602 494 038	10	
Suitable for 18 volt Li-Ion battery packs Available only as a pack of 10	transparent – for the 2.0 Ah Compact battery pack	0 602 494 014	10	
	transparent – for the 4.0 Ah Premium battery pack	0 602 494 015	10	

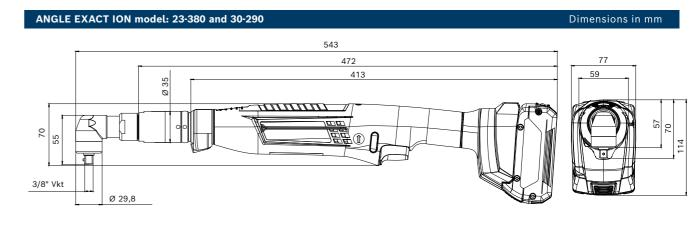
EXACT ION, EXACT WK AND ANGLE EXACT ION ACCESSORIES AND DIMENSIONAL DRAWINGS

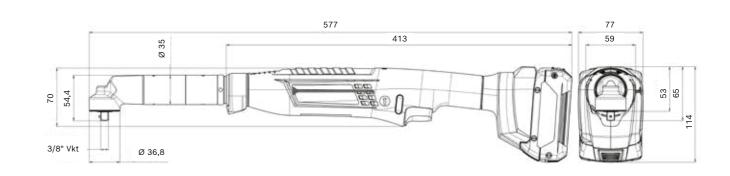


Dimensions in mm









ANGLE EXACT ION model: 30-300, 40-220, 50-200 and 60-120

54 | **Accessories** | EXACT original accessories EXACT original accessories | Accessories | 55

EXACT 12V AND ANGLE EXACT 12V ACCESSORIES

EXACT 12V and ANGLE EXACT 12V accessories Part number Quantity Covers coloured For quickly identifying the torque range black 0 602 497 008 and with extra large bonding surface blue 0 602 497 004 Suitable for every EXACT 12V and ANGLE EXACT 12V 0 602 497 005 5 red 0 602 497 006 5 green 0 602 497 007 5 yellow **RFID attachment** Black Black cover with NFC chip for wireless (Chip: NXP NTAG screwdriver identification. 0 602 496 011 5 216 – 924 bytes) Suitable for every EXACT 12V and ANGLE EXACT 12V Only available as a pack of 5

EXACT 12V accessories		Part number	Quantity
Protectors Prevent damage to the workpiece Suitable for every EXACT 12V	Clear Fig. example	0 602 496 000	5
centre grip screwdriver	Blue Fig. example	0 602 496 001	5
Will not block motor air vents Only available as a pack of 5	Red Fig. example	0 602 496 002	5
	Green Fig. example	0 602 496 003	5
	Yellow Fig. example	0 602 496 004	5

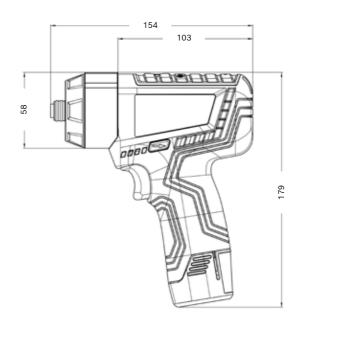
ANGLE EXACT 12V accessories		Part number	Quantity
Protectors Prevent damage to the workpiece Suitable for every ANGLE EXACT 12V	Clear Fig. example	0 602 496 005	5
angle wrench	Blue Fig. example	0 602 496 006	5
Will not block motor air vents Only available as a pack of 5	Red Fig. example	0 602 496 007	5
	Green Fig. example	0 602 496 008	5
	Yellow Fig. example	0 602 496 009	5

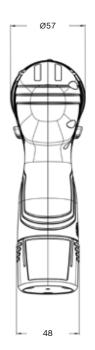
Accessories for battery packs		Part number	Quantity
Battery pack protectors Prevent damage to the battery Only available as a pack of 5	Clear For the GBA 12V 6.0 Ah Fig. example	0 602 496 010	5

EXACT 12V AND ANGLE EXACT 12V ACCESSORIES AND DIMENSIONAL DRAWINGS

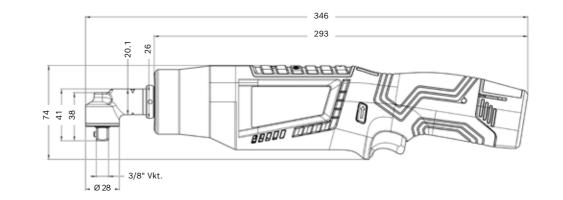


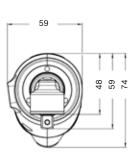
EXACT 12V Dimensions in mm





ANGLE EXACT 12V Dimensions in mm





56 | Accessories | EXACT original accessories EXACT original accessories | Accessories | 57



www.boschproductiontools.com